# iQ 16-23-24 5.2 Scope of Work Plans Ridder Park Saratoga Room Refresh

Santa Clara County Of Education 1290 Ridder Park Drive, San Jose, CA 95131



### **Project Title:**

**Ridder Park Saratoga Room Refresh** 

**Drawing Title:** 

Title Page

1290 Ridder Park Drive, San Jose, CA 95131

ISSUE DATES		
REV	DESCRIPTION	DATE
	Bid Submittal	11.27.23

PROJECT CODE:

ISSUED:

SHEET NAME:

# SOUTH BUILDING, FLOOR 1





### **Project Title:**

**Ridder Park Saratoga Room Refresh** 

### **Drawing Title:**

Overall Floor Plan

### 1290 Ridder Park Drive, San Jose, CA 95131

ISSUE I	DATES	
REV	DESCRIPTION	DATE
	Bid Submittal	11.27.23

PROJECT CODE:

ISSUED:

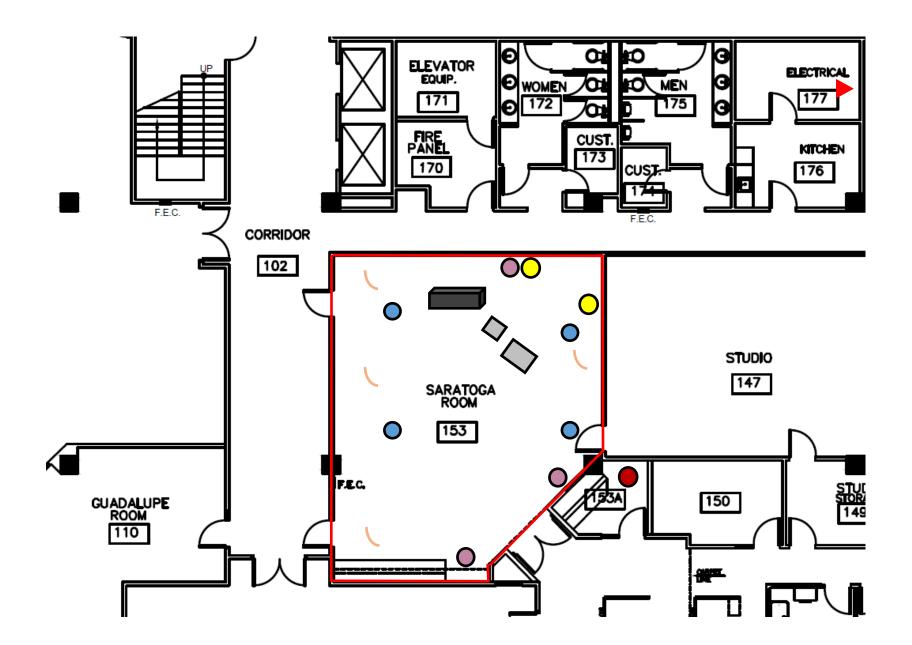
SHEET NAME:

### **DEMO PHASE**

- Detach Wall speakers and return to owner (SCCOE Coordinator).
- Remove all Ceiling Speakers & wiring and dispose of Properly.
- Disconnect wall-mounted cameras along with the wiring and return them to the owner (SCCOE Coordinator). Prioritize the preservation of wiring during the removal process from the wall/ceiling to the control room for potential reuse.
  - Remove Podium and all wiring and dispose of Properly. terminate at the Control Room.
- Remove all Microphones & wiring in ceiling and terminate in the control Room and dispose of properly.

- Remove Projectors, stands, and wiring return to owner (SCCOE Coordinator).
- Remove all hardware and wiring as needed properly save wiring for the cameras mounted on wall and return to owner (SCCOE Coordinator). All other hardware Dispose of properly.
- Replace all damaged Ceiling tiles as needed. (approximately 40 Tiles)
- **▶** Breaker Box Location

**Notes:** Terminate all wiring in accordance with code requirements and for easy





### **Project Title:**

**Ridder Park Saratoga Room Refresh** 

### **Drawing Title:**

Demo Plan

### 1290 Ridder Park Drive, San Jose, CA 95131

ISSUE I	DATES	
REV	DESCRIPTION	DATE
	Bid Submittal	11.27.23

PROJECT CODE:

ISSUED:

SHEET NAME:





Ridder Park Saratoga Room Refresh

# **Drawing Title:**

Scope images 1.0

# 1290 Ridder Park Drive, San Jose, CA 95131

ISSUE	DATES	
REV	DESCRIPTION	DATE
	Bid Submittal	11.27.23

PROJECT CODE:

ISSUED:

SHEET NAME:





Ridder Park Saratoga Room Refresh

# **Drawing Title:**

Scope images 1.1


# 1290 Ridder Park Drive, San Jose, CA 95131

ISSUE I	DATES	
REV	DESCRIPTION	DATE
	Bid Submittal	11.27.23

PROJECT CODE:

ISSUED:

SHEET NAME:





Ridder Park Saratoga Room Refresh

# **Drawing Title:**

Scope images 1.2


# 1290 Ridder Park Drive, San Jose, CA 95131

ISSUE I	DATES	
REV	DESCRIPTION	DATE
	Bid Submittal	11.27.23

PROJECT CODE:

ISSUED:

SHEET NAME:





Ridder Park Saratoga Room Refresh

# **Drawing Title:**

Scope images 1.3


# 1290 Ridder Park Drive, San Jose, CA 95131

ISSUE I	DATES	
REV	DESCRIPTION	DATE
	Bid Submittal	11.27.23

PROJECT CODE:

ISSUED:

SHEET NAME:





Ridder Park Saratoga Room Refresh

# **Drawing Title:**

Scope images 1.4

# 1290 Ridder Park Drive, San Jose, CA 95131

ISSUE I	DATES	
REV	DESCRIPTION	DATE
	Bid Submittal	11.27.23

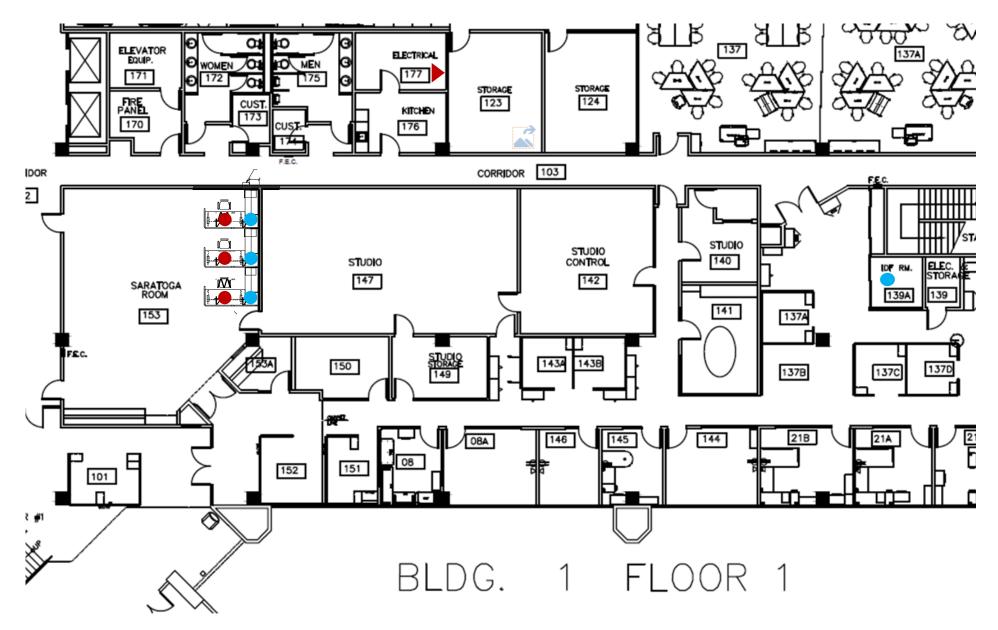
PROJECT CODE:

ISSUED:

SHEET NAME:

### **INSTALLATION PHASE**

- Supply power to cubicles through a power WIP a Junction box must be installed on wall and recessed for better astatic. Trace the existing power sources within the room and utilizing unused floor outlets (Breaker #12, 14, 15). If necessary, install a new breaker and establish fresh power connections for the cubicles. Clearly label all outlets within the cubicles and in the corresponding breaker panel(s) for easy identification and maintenance. Two gang box with 120v circuit, each box to be a different circuit.
- Provide 2 Data Drops per cubicle from IDF room. Terminate 2 lines per cubicle into a surface mounted box.
- **Breaker Panel in Room 177.**





### **Project Title:**

**Ridder Park Saratoga Room Refresh** 

### **Drawing Title:**

Installation Plan

### 1290 Ridder Park Drive, San Jose, CA 95131

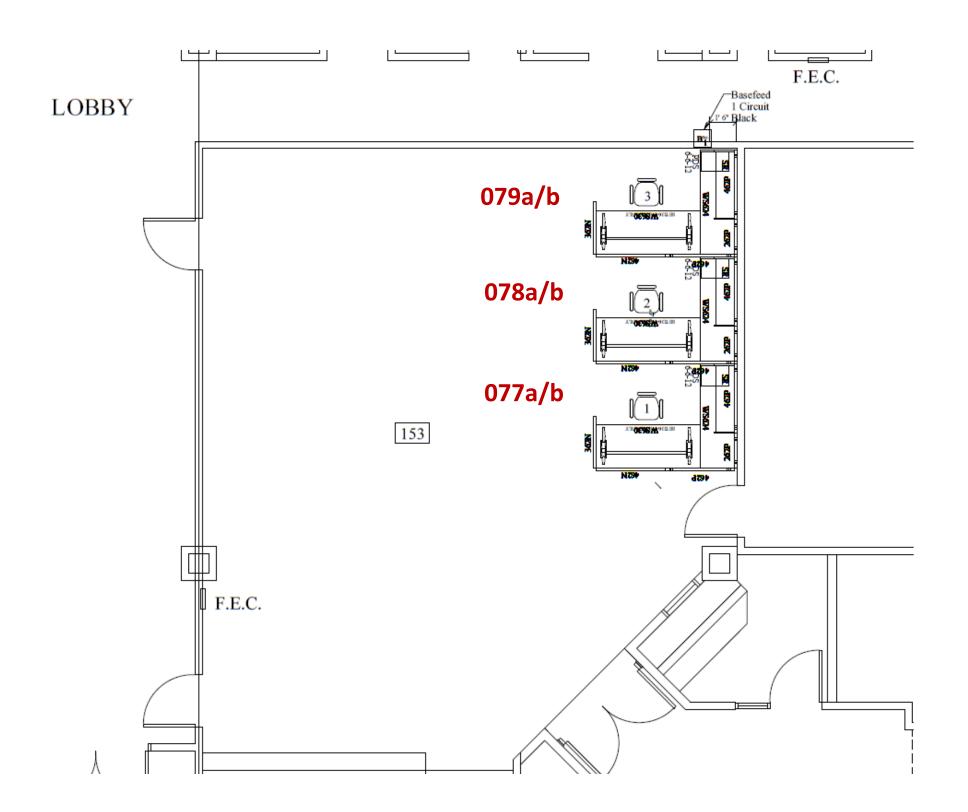
ISSUE [	DATES	
REV	DESCRIPTION	DATE
	Bid Submittal	11.27.23

PROJECT CODE:

SHEET NAME:

ISSUED:

### **Data Wire Labeling Plan**





### **Project Title:**

Ridder Park Saratoga Room Refresh

### **Drawing Title:**

Data Wire Labeling Plan

# 1290 Ridder Park Drive, San Jose, CA 95131

REV	DESCRIPTION	DATE
	Bid Submittal	11.27.23

PROJECT CODE:

ISSUED:

SHEET NAME: